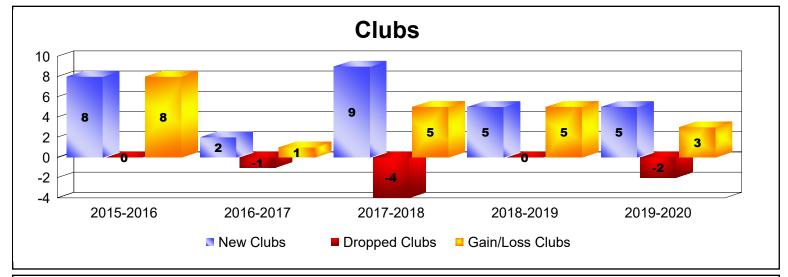
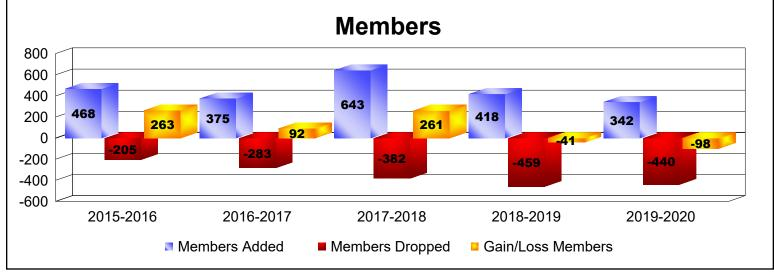
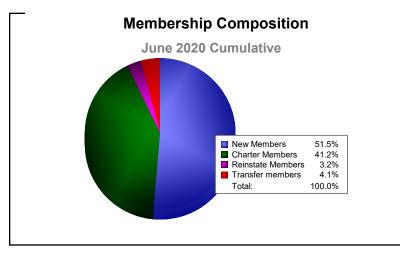
District H 2

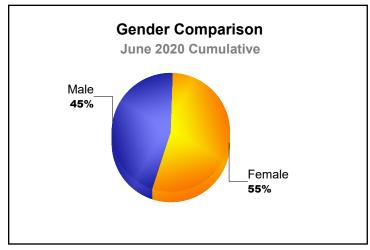
As of June 2020 Cumulative

Year	New Clubs	Dropped Clubs	Gain/ Loss Clubs	New Members	Charter Members	Reinstate Members	Transfer Members	Total Member Added	Total Members Dropped	Gain/ Loss Members
2015-2016	8	0	8	242	209	17	0	468	-205	263
2016-2017	2	-1	1	312	42	11	10	375	-283	92
2017-2018	9	-4	5	392	233	15	3	643	-382	261
2018-2019	5	0	5	268	133	13	4	418	-459	-41
2019-2020	5	-2	3	176	141	11	14	342	-440	-98
Average	6	-1	4	278	152	13	6	449	-354	95









MBR0065 Page 1 of 1 7/7/2020 3:47:33AM